American Telephone and Telegraph Company Printed in U. S. A.

BELL SYSTEM PRACTICES
Teletypewriter and Data Stations

ADDENDUM P34.307
Issue 1, October, 1963
AT&TCo Standard

28 PERFORATOR-TRANSMITTER-BASE WIRING DIAGRAM

1. GENERAL

1.001 This addendum supplements Section P34.307, Issue 4.

1.002 This addendum is issued to add the wiring for the 28G-1 and 28K perforator-transmitter-bases. The drawing showing the wiring for the 28D, 28E, 28F and 28K perforator-transmitter-bases was changed to (a) remove the jumper wire on the K-KT-T switch, (b) add a white-purple (W-P) wire from terminal 3 of the K-KT-T switch to terminal 7 of the keyboard terminal block and (c) add a jumper between terminals 1 and 7 of the keyboard terminal block.

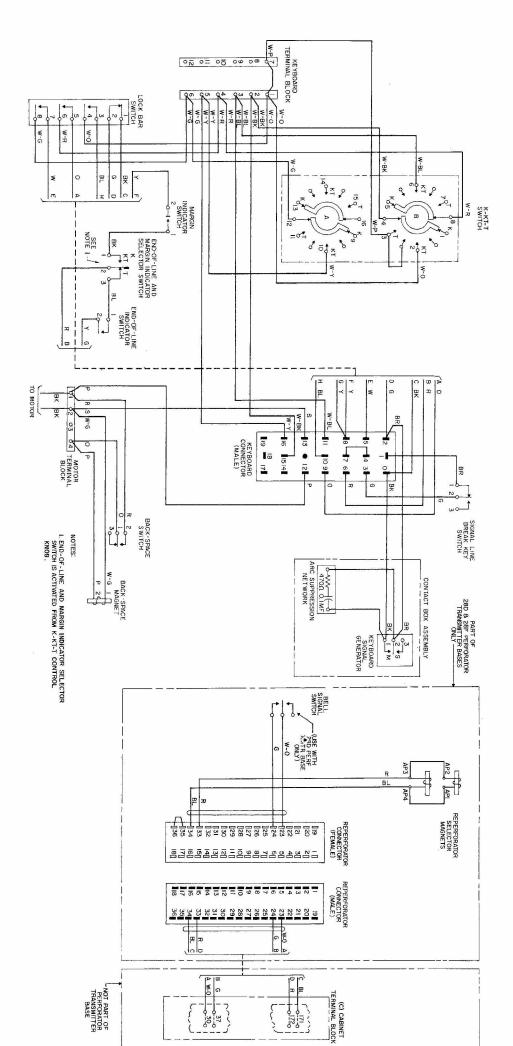
28 PERFORATOR-

P34.307

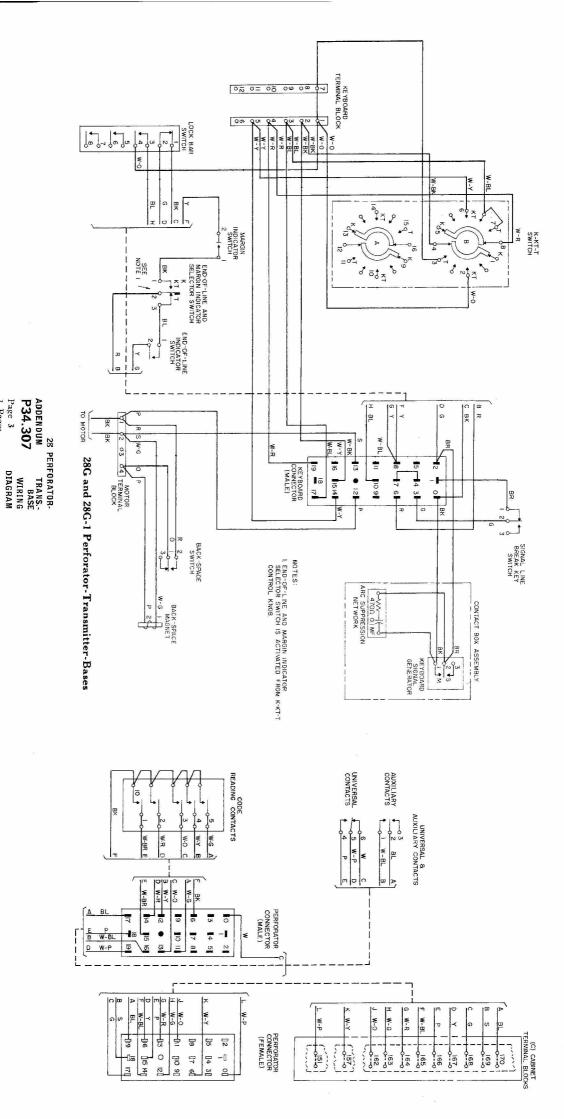
TRANS.-BASE WIRING

Page 1

DIAGRAM



28D, E, F and K Perforator-Transmitter-Bases



Page 3
3 Pages

© 1962 American Telephone and Telegraph Company Printed in U. S. A.

BELL SYSTEM PRACTICES
Teletypewriter Data Stations

SECTION P34,307 Issue 4, December, 1962 AT&TCo Standard

28 PERFORATOR-TRANSMITTER-BASES WIRING DIAGRAM

1. GENERAL

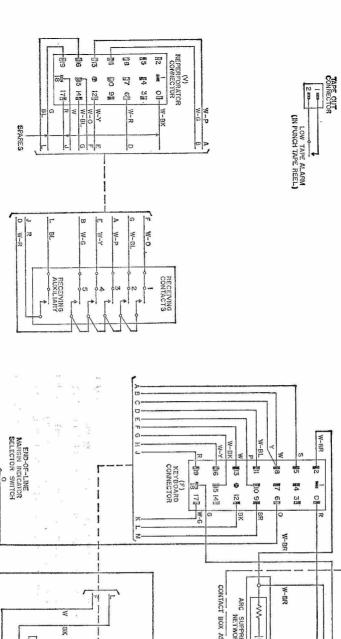
1.01 This section shows the wiring for the 28A, B, D, E, F, G, H, J, J-1, and LA perforator-transmitter-bases for use with the 28 automatic send-receive set.

1.02 This section is reissued to add the wiring for the 28J and 28J-1 perforator-transmitter-bases for use in dial TWX.

28 PERF.-TRANS.-BASES WIRING DIAGRAM

P34.307

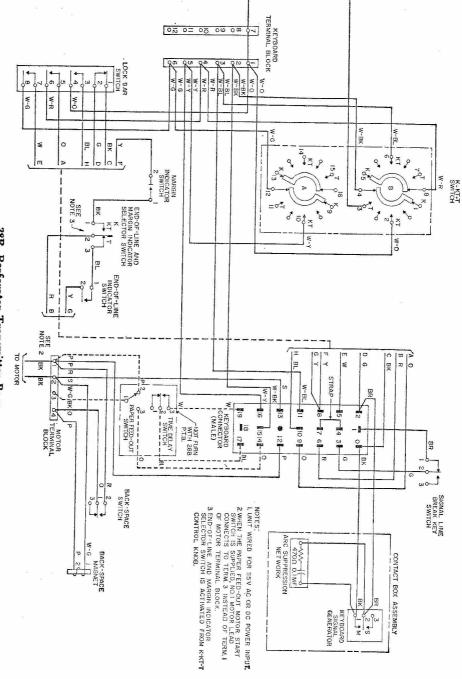
DIAGIIA



END-OF-LINE
MARGIN INDICATOR
SELECTOR SWITCH 28A Perforator-Transmitter-Base 具 CONTACT BOX ASSEMBLY ARC SUPPRESSION NETWORK 02 03 04 KEYBOARD SIGNAL GENERATOR STRAP -SWITCH STX-KT-T W-BK W-8L W-Y MARGIN INDICATOR
SWITCH -STRAP END-OF-LINE INDICATOR SWITCH

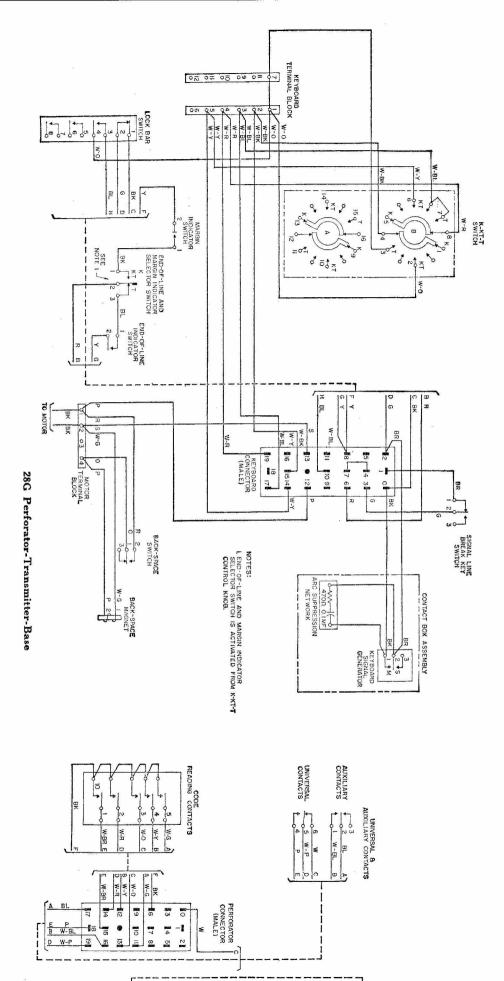
BACKSPACE ₩-6

BACKSPACE SWITCH



28B Perforator-Transmitter-Base

Page 4



G W-R H W-G

0164 63

0.65 -66 0.67 (C) CABINET

170

X X-4

(157)

1000

[[s]

162

PERFORATOR CONNECTOR (FEMALE)

Page 5 P34,307

28 PERF.-TRANS.-BASES WIRING DIAGRAM

W-BL DIS 140

103 0 12

119

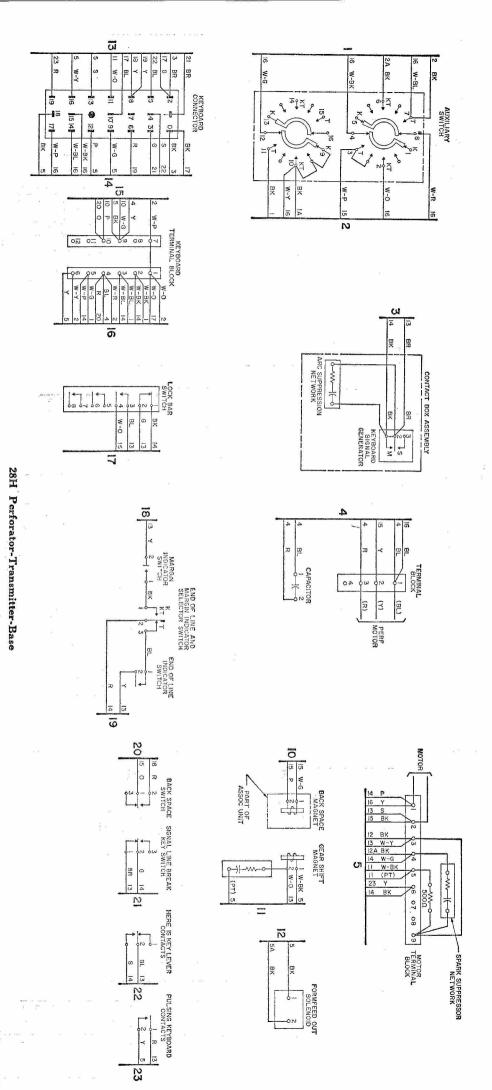
=

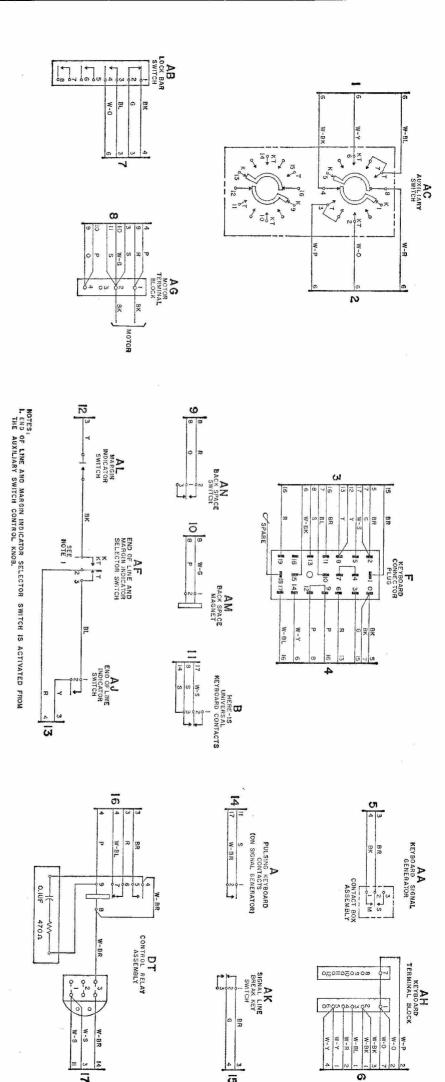
Je oil]7 si

9 믕 12

D4 30 -13



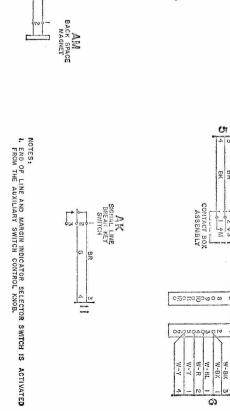




28J Perforator-Transmitter-Base

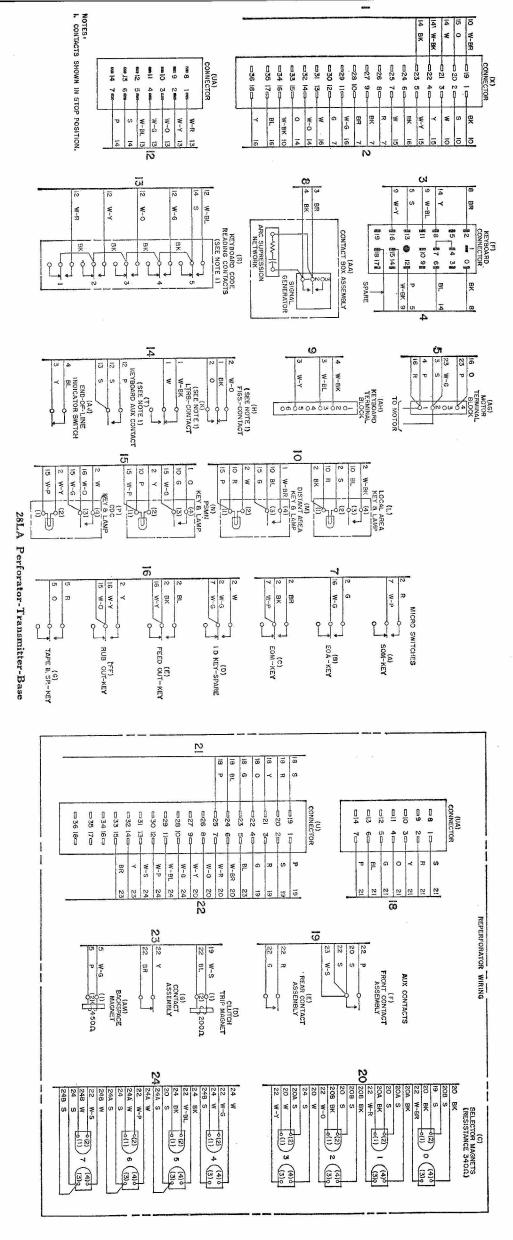
28 PERF.TRANS.TRANS.P34.307 BASES
WIRING
Page 7 DIAGRAM

28J-1 Perforator-Transmitter-Base



KEYBOARD KEYBOARD TERMINAL BLOCK

₩-0



P34.307
Page 9
9 Pages

28 PERF.-TRANS.-BASES WIRING DIAGRAM