UNCLASSIFIED

AD NUMBER

AD047362

LIMITATION CHANGES

TO:

Approved for public release; distribution is unlimited.

FROM:

Distribution authorized to DoD only; Administrative/Operational Use; 01 JAN 1954. Other requests shall be referred to Navy Bureau of Ships, Washington, DC.

AUTHORITY

navy, 1 apr 1968

THIS PAGE IS UNCLASSIFIED

Armed Services Technical Information Agency

Because of our limited supply, you are requested to return this copy WHEN IT HAS SERVED YOUR PURPOSE so that it may be made available to other requesters. Your cooperation will be appreciated.

NOTICE: WHEN GOVERNMENT OR OTHER DRAWINGS, SPECIFICATIONS OR OTHER DATA ARE USED FOR ANY PURPOSE OTHER THAN IN CONNECTION WITH A DEFINITELY RELATED GOVERNMENT PROCUREMENT OPERATION, THE U. S. GOVERNMENT THEREBY INCURS NO RESPONSIBILITY, NOR ANY OBLIGATION WHATSOEVER; AND THE FACT THAT THE GOVERNMENT MAY HAVE FORMULATED, FURNISHED, OR IN ANY WAY SUPPLIED THE SAID DRAWINGS, SPECIFICATIONS, OR OTHER DATA IS NOT TO BE REGARDED BY IMPLICATION OR OTHERWISE AS IN ANY MANNER LICENSING THE HOLDER OR ANY OTHER PERSON OR CORPORATION, OR CONVEYING ANY RIGHTS OR PERMISSION TO MANUFACTURE, USE OR SELL ANY PATENTED INVENTION THAT MAY IN ANY WAY BE RELATED THERETO.

Reproduced by DOCUMENT SERVICE CENTER KNOTTBUILDING, DAYTON, 2, OHIO

INTERIM DEVELOPMENT REPORT IDR 358-4 Copy No. 3 AD 41362 INTERIM DEVELOPMENT REPORT FOR **RADIO SET AN/URC-8** Rey 1 January 1954 Navy Department **Bureau** of Ships Contract NObsr-63161 December 23, 1952 FURTHER DISSEMINATION IS AUTHORIZED ONLY TO MULTARY AGENCIES. I will be not where a function of COLLINS RADIO C O M P A N Y CEDAR RAPIDS, IOWA, U . **S**. A.

Report No. IDR-358-4 1 January 1954

INTERIM DEVELOPMENT REPORT

FOR

RADIO SET AN/URC-8

This report covers the period October 1, 1953 to December 31, 1953

PREPARED BY:

E. W. Schwittik Project Engineer

APPROVED BY:

Head, Departn

Asst. Inspector of Naval/Materic. Cedar Rapids, Jowa

Report of progress under Contract NObsr-63161, December 23, 1952; Navy Department, Bureau of Ships, Electronics Division

A PUBLICATION OF

THE RESEARCH AND DEVELOPMENT LABORATORIES

COLLINS RADIO COMPANY Cedar Rapids, Iowa

ABSTRACT

This report contains a description of the status of development of the AN/URC-8. In particular, it relates to the status of the construction and tests of various sub-units which will be included within the AN/URC-8.

Report No. JDR-358-4 1 January 1954 Page 1 of 7 Pages

INTERIM DEVELOPMENT REPORT

RADIO SET AN/URC-8

PART I

A. PURPOSE

The purpose of the development work contained in this and following reports is to provide a rugged and reliable receiving and transmitting equipment. Simplicity of maintenance and operation consistent with dependability will be the determining factor in making many of the design decisions.

B. DETAIL FACTUAL DATA

(1) AN/URC-8 Receiver

During this period, the receiver development work has been transferred to the Contractor's Western Division development group. The transfer of all preliminary design data and equipment has been effected, and close coordination between the transmitter group and the new receiver group has been established.

(a) Considerable preliminary design work has been done on the RF unit. A number of tubes and circuits have been tested for merit as RF amplifiers and mixers, and design of the RF coils has begun.

(b) Some preliminary work has been done on the audio unit and the power supply unit.

(2) AN/URC-8 Transmitters and Power Supply

(a) The completed preliminary design model of the speech amplifier is shown in Figure 1 and Figure 2.

(b) The completed preliminary design model of the variable inductor assembly is shown in Figure 3.

(c) All but the most detailed calculations concerning the RF unit proper have been completed. The mechanical design of this unit has been initiated. Considerable effort has been placed in determining the type of RF coils which are to be used within this unit. Since the coils will be of the permeability tuned type, the option arises as to whether the coils shall be of the variable pitch or constant pitch winding. The types of mechanical drives necessary for the two varieties of coil windings are being compared at the present time and a decision will be made when this comparison has been completed. The tube complement for the RF unit will be as follows: 6AK6 buffer-doubler, 6AK6 buffer-doubler, 5686 driver, and parallel connected 5933 tubes as the power amplifier.

(d) At the present time the distribution of space is such that the transmitter proper will be in one case, the AC operated power supply will be in a second case, and the converter and associated control circuits for DC operation will be included in a third case.

(e) The construction of the relay unit is in process. This unit will contain all necessary relay contacts, control circuit interconnections, and a 5686 clamp tube for the protection and keying of the power amplifier stage.

(f) During the reporting period, various output voltages, currents, and control requirements of the basic AC power supply were established. Specification sheets were prepared on most of the major components such as transformers, reactors, relays rectifiers and capacitors. Orders were placed with the various suppliers for samples of these items.

PART II

A. PROGRAM FOR NEXT INTERVAL

(1) Receiver

The new receiver group will quickly assimilate the data and equipment of the previous group and proceed with as much continuity as possible in order to minimize duplication of effort.

During the next reporting period, an intensive design program will be conducted on all basic units, and it is expected that construction of the prototype model units will be under way.

(2) Transmitter and Power Supply

It is expected that by the next reporting period all preliminary design models of sub-units for the transmitter will be complete, that the design of the frame and cabinet will be complete, and that testing of the composite transmitter will be under way.

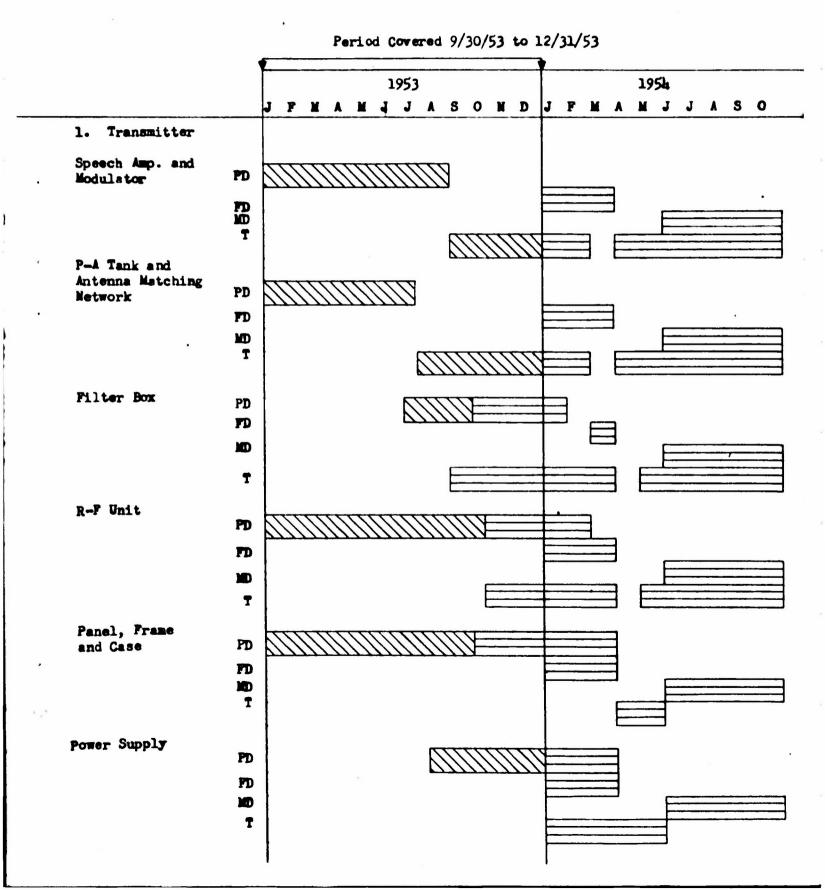
As definite information with regard to dimensions of major components becomes available from suppliers, balsa wood models of the power supply components will be made. These will be used to construct a balsa wood model of the complete power supply prior to work on the mechanical design.

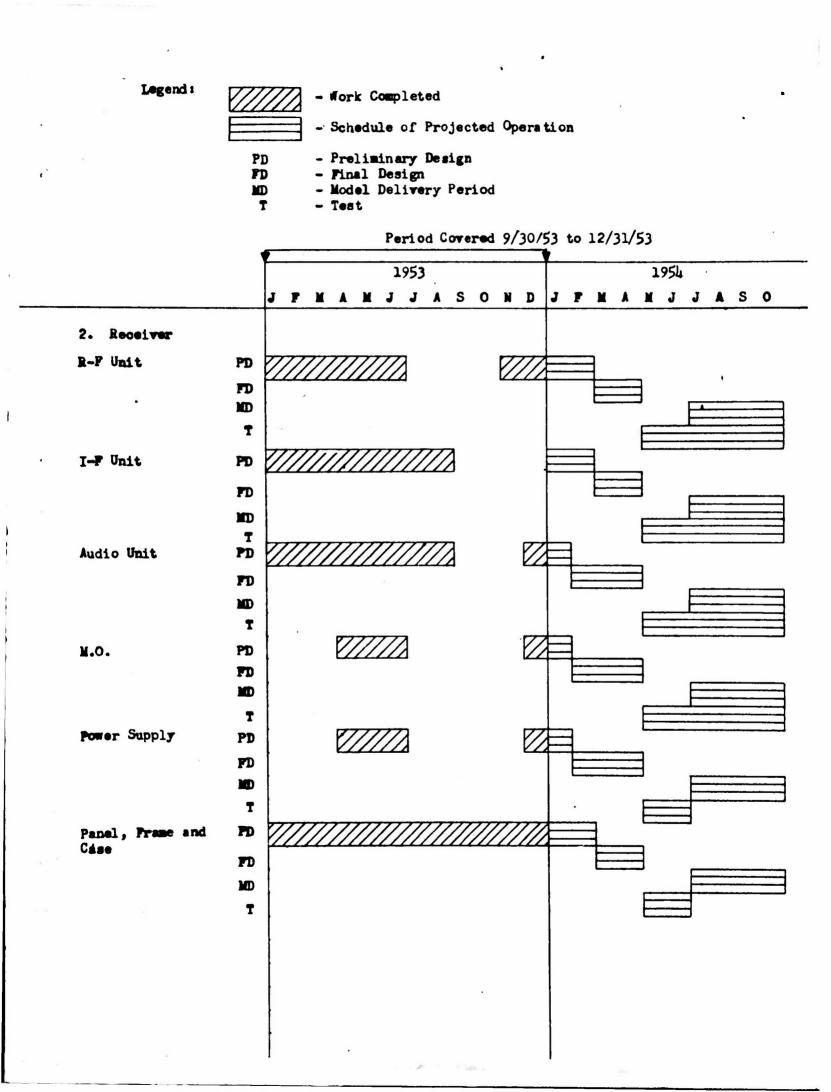
2

COLLINS RADIO COMPANY Project Performance and Schedule


Contract NObsr 63161


(Report) Date: January 1, 1954











Armed Services Technical Information Agency

Because of our limited supply, you are requested to return this copy WHEN IT HAS SERVED YOUR PURPOSE so that it may be made available to other requesters. Your cooperation will be appreciated.



NOTICE: WHEN GOVERNMENT OR OTHER DRAWINGS, SPECIFICATIONS OR OTHER DATA ARE USED FOR ANY PURPOSE OTHER THAN IN CONNECTION WITH A DEFINITELY RELATED GOVERNMENT PROCUREMENT OPERATION, THE U. S. GOVERNMENT THEREBY INCURS NO RESPONSIBILITY, NOR ANY OBLIGATION WHATSOEVER; AND THE FACT THAT THE GOVERNMENT MAY HAVE FORMULATED, FURNISHED, OR IN ANY WAY SUPPLIED THE SAID DRAWINGS, SPECIFICATIONS, OR OTHER DATA IS NOT TO BE REGARDED BY IMPLICATION OR OTHERWISE AS IN ANY MANNER LICENSING THE HOLDER OR ANY OTHER PERSON OR CORPORATION, OR CONVEYING ANY RIGHTS OR PERMISSION TO MANUFACTURE, USE OR SELL ANY PATENTED INVENTION THAT MAY IN ANY WAY BE RELATED THERETO.

Reproduced by DOCUMENT SERVICE CENTER KNOTT BUILDING, DAYTON, 2, OHIO

